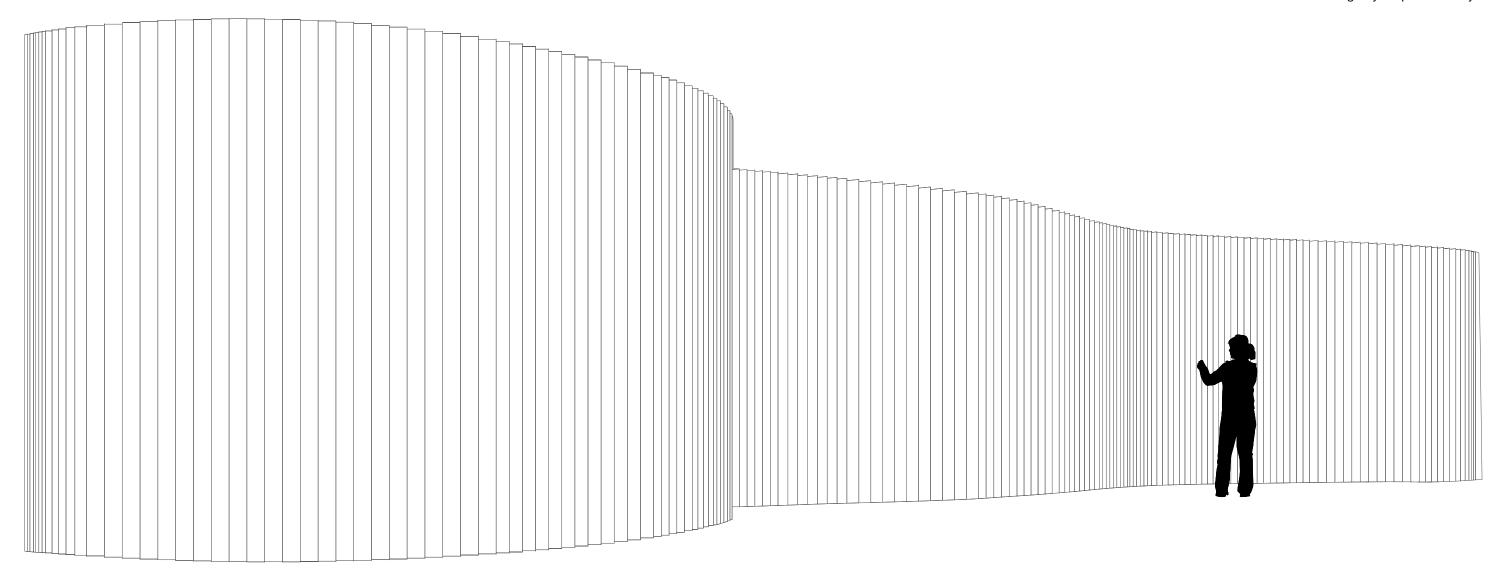
softwall + softblock

a freestanding space partition, molo softwall + softblock room divider is a modern partition design and folding wall that has the flexibility to be shaped in any curved or linear formation. When stored compressed, the folding wall shrinks to the thickness of a book. It expands to an impressive 4.5 meters long, or any length between. Made from layers of paper structured with flexible honeycomb geometry, the walls are a new building material-relinquishing notions of rigid space making in favour of sustainable design to accommodate change over time and responsible material use.

this easily moveable wall can be arranged as a room divider to absorb sound and delineate visual privacy, or to create a striking backdrop for an event or performance. As a modular system, each softwall + softblock has magnetic end panels that connect these flexible building blocks to create longer partitions and immersive, sculptural installations.

recognized for elegant design and innovation, softwall is held in the Museum of Modern Art's permanent collection and winner of the prestigious Danish INDEX Award, for design to improve life.

design by Stephanie Forsythe + Todd MacAllen



This drawing and the content represented is the exclusive property of molo design itd. and cannot be used without their prior written consent. For site installations verify all dimensions and notify molo of any on-site discrepancies prior to construction. Drawing scale may be affected by printing, scanning, or copy-

molo design, ltd. 1470 Venables Street Vancouver, BC Canada V5L 2G7

molo

+ 1 604 685 0340 Designed by Stephanie Forsythe and Todd MacAllen,

OVERVIEW

softwall + softblock is a modular system of freestanding flexible space partitions. Elements can be stacked vertically and/or connected horizontally. Standard heights for individual elements range from 30.5 to 305 centimeters tall

Each softwall is flexible in length, opening to a maximum extension of 4.5 meters or shorter lengths as required. You can create longer partitions by easily connecting two or more softwalls via their magnetic end panels. When a softwall is compressed for shipping or storage, it is less than 5 centimeters thick.

By virtue of its honeycomb cell structure, the soft collection makes highly efficient use of a small amount of material. Once expanded, a softwall is 100 times the size of its compressed form. It can be easily re-compressed for efficient storage or

PAPER · MATERIAL

softwall + softblock is offered in three paper colour choices - brown, blue and black. brown and blue paper furniture is made from wood harvested from FSC[®] Certified (FSC[®] C158591) responsible sources. All paper products have been produced with non-toxic fire retardants, adhesives and inks.

We do not recommend using paper products in extreme humidity environments, where softblock + softwall may come into contact with moisture.

TEXTILE · MATERIAL

Made from non-woven polyethylene, textile is tear- and water-resistant, anti-static to repel dust and has a natural UV protection that prevents yellowing with sunlight or age. The translucent material has a delicate appearance reminiscent of Japanese washi and comes to life when illuminated by sunlight or integrated LED. textile softwall + softblock have a "Class A" rating for flame spread and smoke, developed in accordance with ASTM E84-05. All products made with the textile are easy to maintain and can be dusted, vacuumed or wiped clean with a damp cloth. The textile is 100% recyclable.

CUSTOM HEIGHT + LENGTH

Custom height options are available for all materials of molo softwall + softblock. If you already own your softwall, local custom cuts can be completed with an industrial paper cutter, available at a local printing or paper shop. Please see pages 10 + 18 for further details

Each unit of softwall + softblock has a standard maximum linear extension of 4.5 metres. While multiple units can link together by their magnetic end panels, our workshop can also create custom-length softwall + softblock to accommodate project-specific needs. Layers can be removed from the partitions, creating shorter stretches.

OTHER CUSTOMIZATIONS

The soft collection is inherently flexible. As modular elements in a system designed for use in countless environments, standard products suit a wide range of applications. Depending on your vision, some projects may call for made-to-order items, customizations, or modifications. The molo workshop can accommodate a variety of customizations depending on a project's specific needs.

PANTONE CODES FOR STANDARD molo COLOURS

Here is a list of the closest Pantone matches for molo colours and materials:

brown paper: Pantone 7565U

blue paper: Pantone 293U · blue

black paper: Pantone 19-0000 TPG/TCX · raven

black textile: Pantone 19-0405 TPG/TCX · beluga

white textile: Pantone 11-4001 TPG/TCX · brilliant white (also matches Corian Glacier White)

aluminum textile: Pantone 877 C · metallic

CUSTOM COLOUR

We can create custom colour textile softwall from any Pantone. This requires a minimum order quantity of approximately 36 - 76 units, depending on the size of the softwall, and an estimated lead time of 21 - 25 weeks. If these minimums are too high for your current project or budget, we offer a waitlist where we aim to group together client projects using similar Pantones.

LIMITED EDITION

The way light reflects back and forth between the vertical fins and folds of softwall amplifies colour and transforms a single shade into a dynamic range of hues that change as light moves across the partition's sculptural form. Observing similar effects in nature has inspired designers Stephanie Forsythe and Todd MacAllen to create softwall in a series of limited-edition colours. These limited-edition colours are also chosen intuitively for their effect on our emotions.

gilded paper:

In their material investigations, Stephanie Forsythe + Todd MacAllen found inspiration in gilded books and illuminated

Traditionally, artisans, bookbinders, and monks applied a thin layer of gold to the paper's edge. This process served the practical function of safeguarding from dust, moisture, and sunlight but most significantly illuminated the manuscript's importance. Through the same centuries-old process, the paper edges were coated with 24-karat gold leaf that will never tarnish. The gilded pleats catch light with a subtle beauty and sheen that shifts with the viewing angle.

FIRE CERTIFICATIONS

	· all paper products · FR textile (standard textile is Class A — see below)
M1 · France	French NF P 92 503-507 (M1) 504 rate of flame spread test. The test material is classified into 5 categories that define the fire resistance of materials: M0: non-combustible. M1: combustible (non-flammable), M2: combustible (flame retardant) M3: combustible (moderately flammable) M4: combustible (highly flammable) NC: not classified
	· all paper products · FR textile (standard textile is Class A — see below)
B1 · Germany	German DIN 4102-1 defines fire behavior classes for building materials and specifies requirements and test methods for each class. The test material is classified into 5 categories that define the fire resistance of materials: A1 + A2: fireproof materials. B1: not easily flammable. B2: flammable B3: easily flammable. B1 (Brandschacht) is the main test method in Germany which measures reaction to fire and is considered the highest flammability standard in the country.
NFPA 701 ·	· all paper products · FR textile (standard textile is Class A — see below)
United States	NFPA 701 testing measures the ignition resistance of a fabric after it is exposed to a flame for 12 seconds.
ASTM 84-05	· all textile products — if M1 or B1 is required, please inquire
Class A · United States	Class A fire rating represents the highest rating achievable, indicating a flame spread of 0-25 and smoke developed between 0-450. A designation of Class A, or Class I, is considered superior fire protection.

ACOUSTICS

There are two ways that softwall + softblock improve acoustics. First, their flowing pleated forms break up a room's flat, typically parallel surfaces, reducing sound reflection and standing waves. Second, the sound is absorbed by softwall + softblock's honeycomb structure, reducing sound transmission through the partitions.

NRC stands for Noise Reduction Coefficient. It is a rating system that explains how much sound an acoustic product can absorb. Batings range from 0 to 1. An acoustic product with a 0.95 NRC rating means that 95% of the space's noise is absorbed, while 5% is reflected

molo softwall + softblock modular system has an average absorption range of 0.25 - 0.50.

NRC = 0.25 9.25" (23.5cm) wide softwall + softblock

NRC = 0.30 13.3" (34cm) wide softwall + softblock

NRC = 0.50 17.75" (45cm) wide softwall + softblock

NRC = 0.45 cloud softlight

* softwall + softblock NRC tests have been completed in textile and paper materials, resulting in the same NRC values.

Other soft collection products, such as seating, lighting, and tables, will absorb sound in a space as they all share the same type of honeycomb structure and pleated form.

FSC® CERTIFIED

molo brown and blue paper furniture is made from wood harvested from FSC® Certified (FSC® C158591) responsible sources and coated with a non-toxic fire retardant.

The Forest Stewardship Council GmbH is an international non-profit, multistakeholder organization established in 1993 that promotes responsible management of the world's forests via timber certification. The FSC certification is considered the "gold standard" designation for wood harvested from forests that are responsibly managed, socially beneficial, environmentally conscious, and economically viable.

SUSTAINABILITY

The soft collection follows three core sustainable principles: flexible use of space, efficient use of material, and

flexible use of space · Enabling a space to suit diverse use over time, throughout the day or over its lifespan, is an inherently sustainable practice. The soft collection requires no tools or additional supports to create freestanding structures and is easily folded away for storage. Whether for the temporary division of space in a live / work environment or shaping space for the unpredictable growth of a new business, the soft collection empowers people to change and adapt their spaces

efficient use of material · By virtue of its honeycomb cell structure, the soft collection makes highly efficient use of its material. Once expanded, a softwall is 100 times the size of its compressed form. It can be easily re-compressed for efficient storage or

recyclable/responsible materials · softwall + softblock are designed with the intention of a long, useful life. Nevertheless, the materials can be recycled. After removing the magnets from the end panels, recycle the remaining material. textile softwall is 100% polyethylene, number "2" in the recycling stream, and paper softwall can be recycled with any regular paper recycling program.

RADIUS / SQUARE EDGE

softblock is offered with both a square and radius cut bottom corners. Any softwall + softblock which is in contact with the floor should be oriented so that its rounded edge is at the floor and the square edge is at the top. This minimizes wear over time and brings visual lightness to the way the partition meets the floor. For more information, review pages 3 + 4.

LIGHTFASTNESS · OVERVIEW

Lightfastness is a property of a colourant such as dye or pigment that describes its resistance to fading when exposed

LIGHTFASTNESS LEVEL (BLUE WOOL SCALE)	DIRECT EXPOSURE SUMMER / WINTER	NORMAL CONDITIONS OF DISPLAY*
1	-	less than 2 years
2	-	2-15 years
3	4-8 days / 2-4 weeks	2-15 years
4	2-3 weeks / 2-3 months	15-50 years
5	3-5 weeks / 4-5 months	15-50 years
6	6-8 weeks / 5-6 months	50-100 years
7	3-4 months / 7-9 months	over 100 years
8	over 1.5 years	over 100 years

molo MATERIAL LIGHTFASTNESS

COLOUR · MATERIAL	LIGHTFASTNESS LEVEL (BLUE WOOL SCALE)
brown paper	3-4
blue paper	3-4
white textile	8
FR white textile	3-4
aluminum textile	8+
black textile	8+
forest green textile	8
pale pink textile	8
molo red textile	8
vibrant blue textile	8

OPTIONAL ACCESSORIES

LED kits	optional LED ribbons wind through horizontal tunnels that are in each softwall + softblock, to transform these elements into expressive, luminous space partitions.
steel anchor strip	to connect softwall + softblock to fixed walls, cabinetry or structures.
wool felt handles	for ease of handling, wool felt handles may attach to paper or textile softwalls that are opened and closed frequently. Each set contains two felt pieces that combine to create a grip for one end of softwall.
tubing	may be used to lock softwall + softblock in straight lines or to form lintels over openings.
clipping system	to mount signage + printed material for display on softwall and softblock.
peg + strip	to reinforce and align horizontal layers of softblocks.
steel base	additional support for stacking softwall or softblock.
glass vase	glass vase is a delicate cylinder of borosilicate glass, handblown in the Czech Republic. The vase inserts into the hollow openings of the softwall + softblock honeycomb structure.
	steel anchor strip wool felt handles tubing clipping system peg + strip steel base

2D + 3D DRAWING FILES

AutoCAD, Sketchup, Revit, 3DS, and Rhino drawing files for softwall + softblock are available for download at https://molodesign.com/documentation/product-drawings

DOWNLOAD CERTIFICATES

download all certificates at https://molodesign.com/documentation/certifications/

This drawing and the content represented is the exclusive property of molo design ltd. and cannot be used without their prior written consent. For site installations verify all sions and notify molo of any on-site discrepancies prior to construction. Drawing scale may be affected by printing, scanning, or copy-ing. Do not scale drawings.

molo

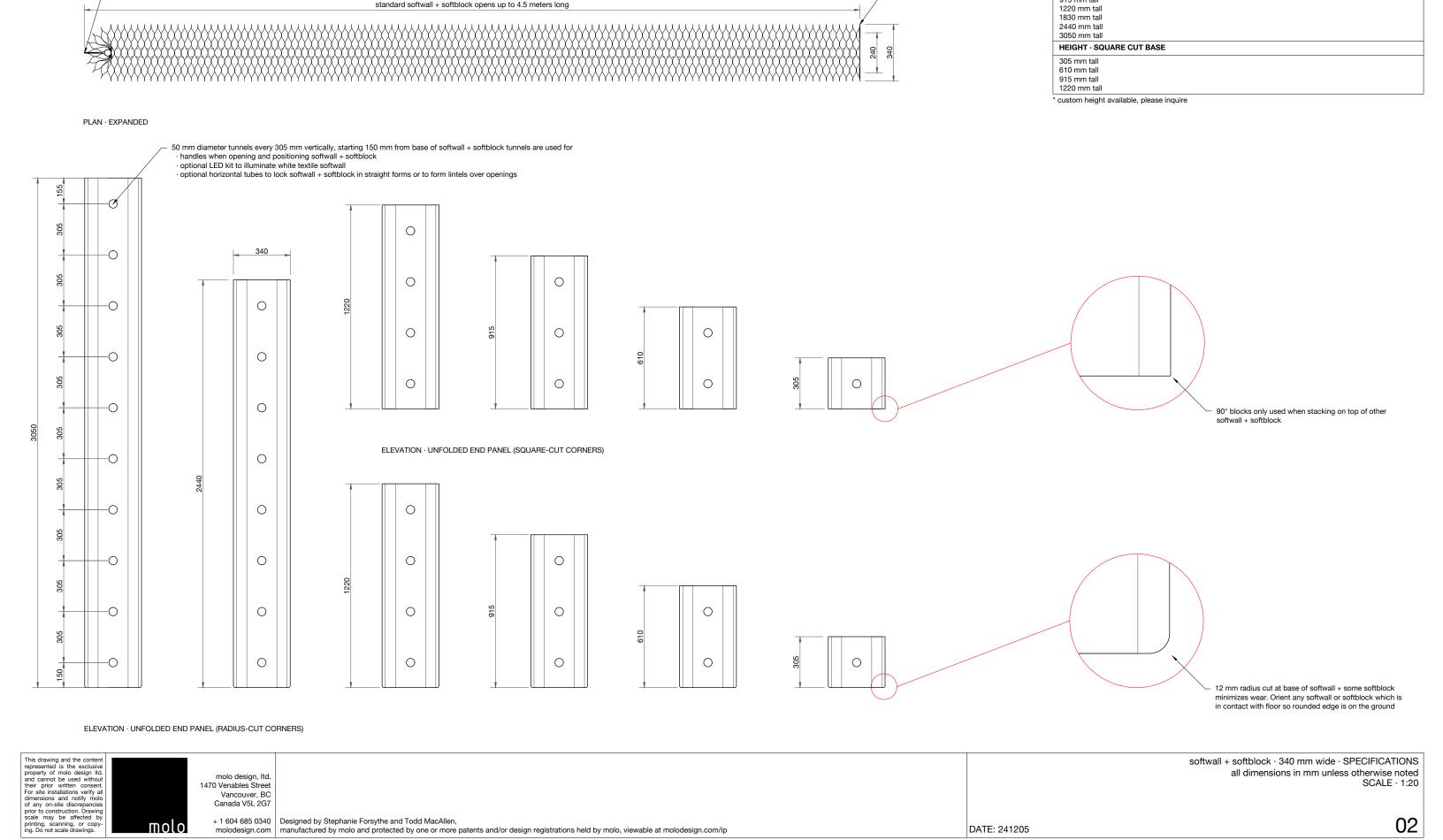
molo design. Itd 1470 Venables Street Vancouver, BC Canada V5L 2G7

+ 1 604 685 0340 Designed by Stephanie Forsythe and Todd MacAllen

molodesign.com | manufactured by molo and protected by one or more patents and/or design registrations held by molo, viewable at molodesign.com/ip

softwall + softblock · SPECIFICATIONS AND CERTIFICATIONS all dimensions in mm unless otherwise noted

01



folded end panel

+ 1 604 685 0340 Designed by Stephanie Forsythe and Todd MacAllen,

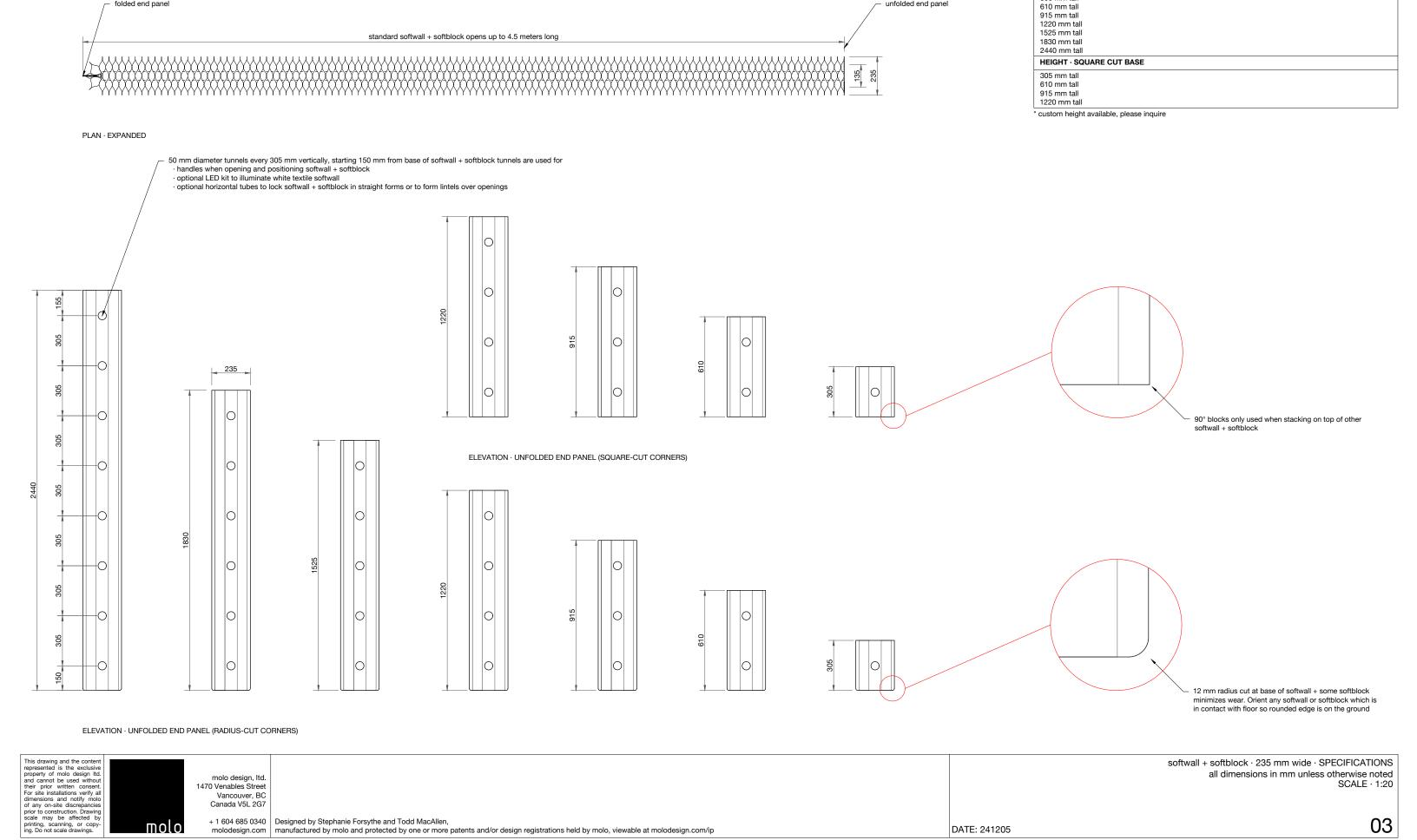
molodesign.com manufactured by molo and protected by one or more patents and/or design registrations held by molo, viewable at molodesign.com/ip

molol

softwall + softblock · 340 mm wide **HEIGHT · RADIUS CUT BASE**

305 mm tall 610 mm tall 915 mm tall

unfolded end panel



folded end panel

+ 1 604 685 0340 Designed by Stephanie Forsythe and Todd MacAllen,

molodesign.com | manufactured by molo and protected by one or more patents and/or design registrations held by molo, viewable at molodesign.com/ip


molol

softwall + softblock · 235 mm wide **HEIGHT · RADIUS CUT BASE**

03

305 mm tall

unfolded end panel



softwall · 3050 mm tall x 340 mm wide x 4.5 meters long*							
COLOUR · MATERIAL	PRODUCT WEIGHT	SHIPPING WEIGHT	SKU				
white · textile aluminum · textile black · textile custom colour · textile (16-24 week lead time)	18.6 kg 20.4 kg 20.4 kg 20.4 kg	31.6 kg 33.4 kg 33.4 kg 33.4 kg	M·SW·T·WH·10·13 M·SW·T·AL·10·13 M·SW·T·BK·10·13 M·SW·T·CC·10·13				

* small amount of length lost when softwall + softblock are placed in curved configurations

standard softwall + softblock compresses to approx. 50 mm

ELEVATION · COMPRESSED

ELEVATION · EXPANDED

ELEVATION · OPEN END PANEL

DATE: 241205

ELEVATION · CLOSED END PANEL

This drawing and the content represented is the exclusive property of molo design itd. and cannot be used without their prior written consent. For site installations verify all dimensions and notify molo of any on-site discrepancies prior to construction. Drawing scale may be affected by printing, scanning, or copying. Do not scale drawings.

1470 Venables Street

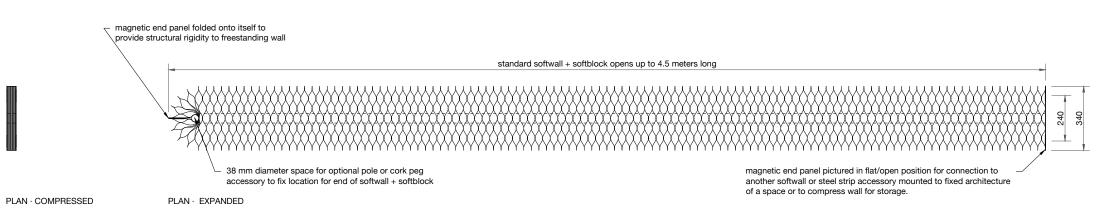
molol

molo design, ltd. Vancouver, BC Canada V5L 2G7

+ 1 604 685 0340 Designed by Stephanie Forsythe and Todd MacAllen,

molodesign.com manufactured by molo and protected by one or more patents and/or design registrations held by molo, viewable at molodesign.com/ip

softwall \cdot 3050 mm tall x 340 mm wide \cdot SPECIFICATIONS all dimensions in mm unless otherwise noted SCALE · 1:20



softwall · 2440 mm tall x 340 mm wide x 4.5 meters long*										
COLOUR · MATERIAL	COLOUR · MATERIAL PRODUCT WEIGHT SHIPPING WEIGHT SKU									
brown · paper (12-18 week lead time)	26.0 kg	33.1 kg	M·SW·P·FSC·BR·08·13							
black · paper (12-18 week lead time)	26.0 kg	33.1 kg	M·SW·P·BK·08·13							
blue · paper (12-18 week lead time)	26.0 kg	33.1 kg	M·SW·P·FSC·BU·08·13							
white · textile	14.9 kg	22.1 kg	M·SW·T·WH·08·13							
aluminum · textile	16.3 kg	23.5 kg	M·SW·T·AL·08·13							
black · textile	16.3 kg	23.5 kg	M·SW·T·BK·08·13							
custom colour · textile (16-24 week lead time)	16.3 kg	23.5 kg	M·SW·T·CC·08·13							

^{*} small amount of length lost when softwall + softblock are placed in curved configurations

ELEVATION · COMPRESSED

ELEVATION · EXPANDED

ELEVATION · OPEN END PANEL

DATE: 241205

ELEVATION · CLOSED END PANEL

This drawing and the content represented is the exclusive property of molo design itd. and cannot be used without their prior written consent. For site installations verify all dimensions and notify molo of any on-site discrepancies prior to construction. Drawing scale may be affected by printing, scanning, or copying. Do not scale drawings.

molol

standard softwall + softblock compresses to approx. 50 mm

molo design, ltd. 1470 Venables Street Vancouver, BC Canada V5L 2G7

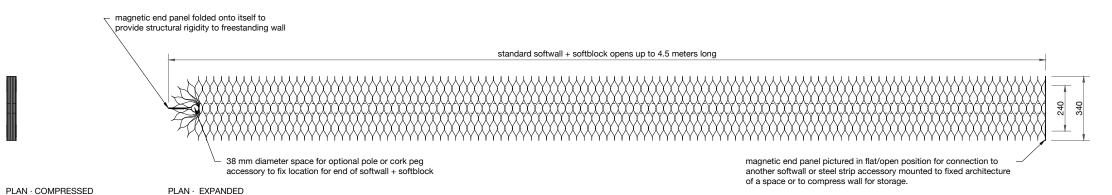
+ 1 604 685 0340 Designed by Stephanie Forsythe and Todd MacAllen,


molodesign.com | manufactured by molo and protected by one or more patents and/or design registrations held by molo, viewable at molodesign.com/ip


softwall \cdot 2440 mm tall x 340 mm wide \cdot SPECIFICATIONS all dimensions in mm unless otherwise noted SCALE · 1:20

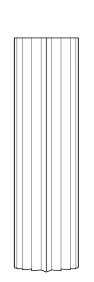
softblock ⋅ 1220 mm tall x 340 mm wide x 4.5 meters long*								
COLOUR · MATERIAL PRODUCT WEIGHT SHIPPING WEIGHT SKU								
brown · paper	13.0 kg	17.2 kg	M·SB·P·FSC·BR·04·13					
black · paper	13.0 kg	17.2 kg	M·SB·P·BK·04·13					
blue · paper	13.0 kg	17.2 kg	M·SB·P·FSC·BU·04·13					
white · textile	7.4 kg	11.6 kg	M·SB·T·WH·04·13					
aluminum · textile	7.6 kg	11.8 kg	M·SB·T·AL·04·13					
black · textile	7.6 kg	11.8 kg	M·SB·T·BK·04·13					
custom colour · textile (16-24 week lead time)	7.6 kg	11.8 kg	M·SB·T·CC·04·13					

^{*} small amount of length lost when softwall + softblock are placed in curved configurations









ELEVATION · COMPRESSED

ELEVATION · EXPANDED

ELEVATION · OPEN END PANEL

ELEVATION · CLOSED END PANEL

This drawing and the content represented is the exclusive property of molo design Itd. and cannot be used without their prior written consent. For site installations verify all dimensions and notify molo of any on-site discrepancies prior to construction. Drawing scale may be affected by printing, scanning, or copying. Do not scale drawings.

molol

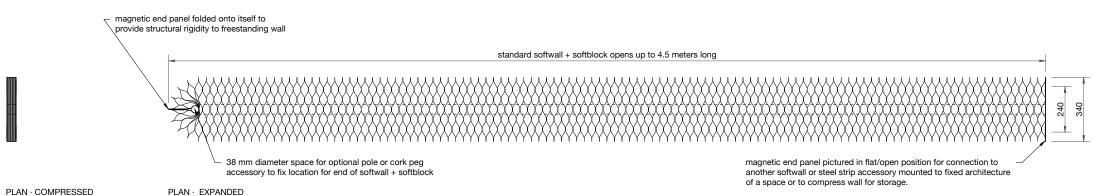
molo design, ltd. 1470 Venables Street Vancouver, BC Canada V5L 2G7


+ 1 604 685 0340 Designed by Stephanie Forsythe and Todd MacAllen, molodesign.com | manufactured by molo and protected by one or more patents and/or design registrations held by molo, viewable at molodesign.com/ip

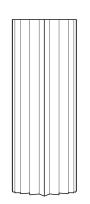
softblock \cdot 1220 mm tall x 340 mm wide \cdot SPECIFICATIONS all dimensions in mm unless otherwise noted SCALE · 1:20

softblock · 915 mm tall x 340 mm wide x 4.5 meters long*								
COLOUR · MATERIAL PRODUCT WEIGHT SHIPPING WEIGHT SKU								
brown · paper black · paper blue · paper white · textile aluminum · textile black · textile custom colour · textile (16-24 week lead time)	9.7 kg 9.7 kg 9.7 kg 5.6 kg 6.2 kg 6.2 kg 6.2 kg	13.0 kg 13.0 kg 13.0 kg 8.9 kg 9.5 kg 9.5 kg 9.5 kg	M·SB·P·FSC·BR·03·13 M·SB·P·BK·03·13 M·SB·P·FSC·BU·03·13 M·SB·T·WH·03·13 M·SB·T·AL·03·13 M·SB·T·BK·03·13 M·SB·T·CC·03·13					

^{*} small amount of length lost when softwall + softblock are placed in curved configurations







ELEVATION · OPEN END PANEL

ELEVATION · CLOSED END PANEL

This drawing and the content represented is the exclusive property of molo design Itd. and cannot be used without their prior written consent. For site installations verify all dimensions and notify molo of any on-site discrepancies prior to construction. Drawing scale may be affected by printing, scanning, or copying. Do not scale drawings.

molol

standard softwall + softblock compresses to approx. 50 mm

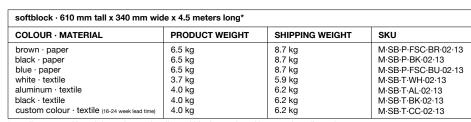
molo design, ltd. 1470 Venables Street Vancouver, BC

Canada V5L 2G7

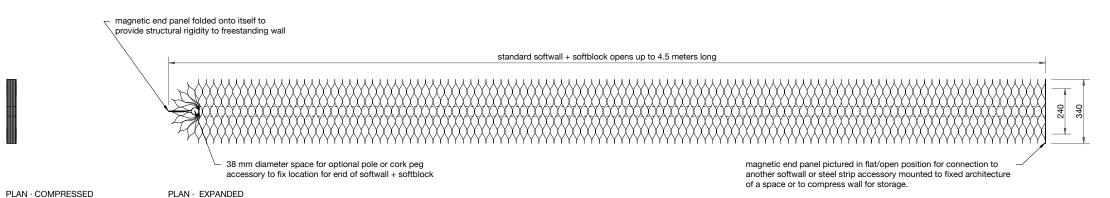
+ 1 604 685 0340 Designed by Stephanie Forsythe and Todd MacAllen,


molodesign.com | manufactured by molo and protected by one or more patents and/or design registrations held by molo, viewable at molodesign.com/ip

softblock \cdot 915 mm tall x 340 mm wide \cdot SPECIFICATIONS all dimensions in mm unless otherwise noted



^{*} small amount of length lost when softwall + softblock are placed in curved configurations





This drawing and the content represented is the exclusive property of molo design itd. and cannot be used without their prior written consent. For site installations verify all dimensions and notify molo of any on-site discrepancies prior to construction. Drawing scale may be affected by printing, scanning, or copying. Do not scale drawings.



standard softwall + softblock compresses to approx. 50 mm

molo design, ltd. 1470 Venables Street Vancouver, BC

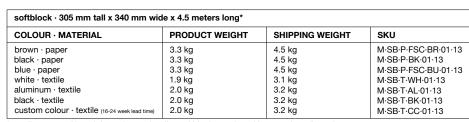
Canada V5L 2G7

+ 1 604 685 0340 Designed by Stephanie Forsythe and Todd MacAllen,

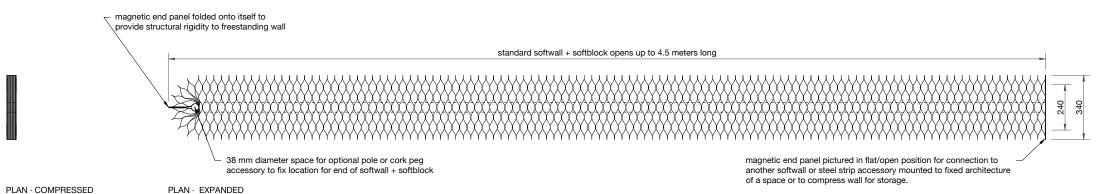
molodesign.com manufactured by molo and protected by one or more patents and/or design registrations held by molo, viewable at molodesign.com/ip

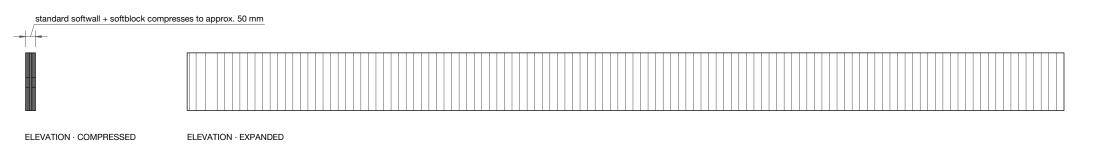
softblock \cdot 610 mm tall x 340 mm wide \cdot SPECIFICATIONS all dimensions in mm unless otherwise noted

DATE: 241205



^{*} small amount of length lost when softwall + softblock are placed in curved configurations





ELEVATION · OPEN END PANEL

ELEVATION · CLOSED END PANEL

This drawing and the content represented is the exclusive property of molo design Itd. and cannot be used without their prior written consent. For site installations verify all dimensions and notify molo of any on-site discrepancies prior to construction. Drawing scale may be affected by printing, scanning, or copying. Do not scale drawings.

molol

molo design, ltd. 1470 Venables Street Vancouver, BC Canada V5L 2G7

+ 1 604 685 0340 Designed by Stephanie Forsythe and Todd MacAllen,

molodesign.com manufactured by molo and protected by one or more patents and/or design registrations held by molo, viewable at molodesign.com/ip

softblock \cdot 305 mm tall x 340 mm wide \cdot SPECIFICATIONS all dimensions in mm unless otherwise noted SCALE · 1:20

				 N42 stre 	ength magnets 19 mm over and negative polarity	diameter x 1.6	nel by a kr mm thick	raft paper or textile topshee k are arranged in an alternat	ing pattern										305 mm i 610 mm i 915 mm i 1220 mm	rall tall tall tall tall tall tall tall	
		11	<u> </u>	======		======	====	========	======		=======		======	=====	=====		=====	=====		2991 mm - 3029 mm	
76	3	0	•																	2762 mm - 2800 mm 2686 mm - 2724 mm	
000	677		<u> </u>																	2080 mm - 2724 mm	
76			•	•																2457 mm - 2495 mm 2381 mm - 2419 mm	
6	677																				
92			0																	2152 mm - 2190 mm 2076 mm - 2114 mm	
92		0	•	0																1848 mm - 1886 mm	
			0	•																	
76			• #															=====		1543 mm - 1581 mm	custom heights for softwall + softblock are available upon request. the dimensions listed
36			0															=====		1467 mm - 1505 mm	to the left note the range where magnets are located in end panels. custom cuts can be made anywhere outside of these dimensions.
76			2440			+ - <u>-</u> +	101		H						=====			=====		1238 mm - 1276 mm	
G	695	0					0		0											1102 11111	
76			<u> </u>		830	اها			<u> </u>											934 mm - 972 mm 857 mm - 895 mm	
6	677						$\circ \mid \mid$														
92			<u> </u>			- :		1520			H ₂ -	0 -								629 mm - 667 mm 552 mm - 590 mm	
6	633	0					$\circ \mid \mid$			915											
32			<u> </u>				- 0							•			= -			324 mm - 362 mm 247 mm - 285 mm	
G	622	0					a									305					
<u> </u>	T = c		• <u> </u>		<u> </u>			Ę==== <u></u>		• <u> </u>			<u>-</u> -							19 mm - 57 mm	

ELEVATION · END PANEL MAGNET ORIENTATION

50 mm diameter tunnels every 305 mm vertically, starting 150 mm from base of softwall + softblock

· custom cuts can pass through these tunnels if client does not have an issue with the exposed part of tunnel

 \cdot if client has a long enough lead time for made to order production the tunnels can be omitted

This drawing and the content represented is the exclusive property of molo design ltd. and cannot be used without their prior written consent. For site installations verify all dimensions and notify molo of any on-site discrepancies prior to construction. Drawing scale may be affected by printing, scanning, or copying. Do not scale drawings.

molo

molo design, ltd. 1470 Venables Street Vancouver, BC Canada V5L 2G7

+ 1 604 685 0340 Designed by Stephanie Forsythe and Todd MacAllen,

molodesign.com | manufactured by molo and protected by one or more patents and/or design registrations held by molo, viewable at molodesign.com/ip

softwall + softblock · 340 mm wide · CUSTOM HEIGHT SPECIFICATIONS all dimensions in mm unless otherwise noted SCALE · 1:20

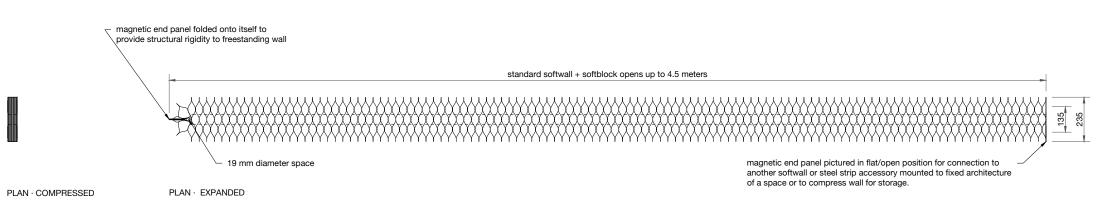
softwall + softblock · 340 mm wide · CUSTOM HEIGHT GUIDELINES

STANDARD HEIGHT · RADIUS CUT BASE

305 mm tall

DATE: 241205

10



softwall · 2440 mm tall x 235 mm wide x 4.5 meters long*										
COLOUR · MATERIAL	COLOUR · MATERIAL PRODUCT WEIGHT SHIPPING WEIGHT SKU									
brown · paper	16.3 kg	20.1 kg	M·SW·P·FSC·BR·08·09							
black · paper	18.1 kg	21.9 kg	M·SW·P·BK·08·09							
blue · paper	18.1 kg	21.9 kg	M·SW·P·FSC·BU·08·09							
white · textile	10.3 kg	14.1 kg	M·SW·T·WH·08·09							
aluminum · textile	10.5 kg	14.3 kg	M·SW·T·AL·08·09							
black · textile	11.3 kg	15.1 kg	M·SW·T·BK·08·09							
custom colour · textile (16-24 week lead time)	11.3 kg	15.1 kg	M·SW·T·CC·08·09							

* small amount of length lost when softwall + softblock are placed in curved configurations

standard softwall + softblock compresses to approx. 50 mm

235

DATE: 241205

ELEVATION · COMPRESSED

ELEVATION · EXPANDED

ELEVATION · OPEN END PANEL

ELEVATION · CLOSED END PANEL

This drawing and the content represented is the exclusive property of molo design ltd. and cannot be used without their prior written consent. For site installations verify all dimensions and notify molo of any on-site discrepancies prior to construction. Drawing scale may be affected by printing, scanning, or copying. Do not scale drawings.

molo design, ltd. 1470 Venables Street

molol

Vancouver, BC Canada V5L 2G7

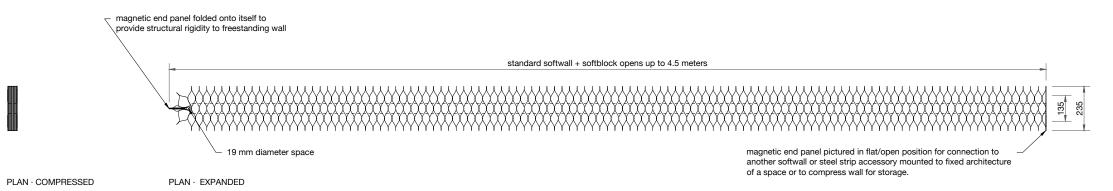
+ 1 604 685 0340 Designed by Stephanie Forsythe and Todd MacAllen,


molodesign.com manufactured by molo and protected by one or more patents and/or design registrations held by molo, viewable at molodesign.com/ip

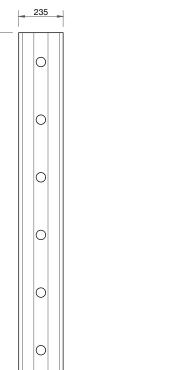
softwall · 2440 mm tall x 235 mm wide · SPECIFICATIONS all dimensions in mm unless otherwise noted SCALE · 1:20

softwall · 1830 mm tall x 235 mm wide x 4.5 meters long*							
COLOUR · MATERIAL	PRODUCT WEIGHT	SKU					
brown · paper	12.6 kg	17.9 kg	M·SW·P·FSC·BR·06·09				
black · paper	13.6 kg	18.9 kg	M·SW·P·BK·06·09				
blue · paper	13.6 kg	18.9 kg	M·SW·P·FSC·BU·06·09				
white · textile	7.8 kg	13.1 kg	M·SW·T·WH·06·09				
aluminum · textile	8.5 kg	13.8 kg	M·SW·T·AL·06·09				
black · textile	8.5 kg	13.8 kg	M·SW·T·BK·06·09				
custom colour · textile (16-24 week lead time)	8.5 kg	13.8 kg	M·SW·T·CC·06·09				

^{*} small amount of length lost when softwall + softblock are placed in curved configurations

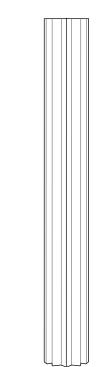






ELEVATION · OPEN END PANEL

DATE: 241205



ELEVATION · COMPRESSED ELEVATION · EXPANDED

This drawing and the content represented is the exclusive property of molo design ltd. and cannot be used without their prior written consent. For site installations verify all dimensions and notify molo of any on-site discrepancies prior to construction. Drawing scale may be affected by printing, scanning, or copying. Do not scale drawings.

molol

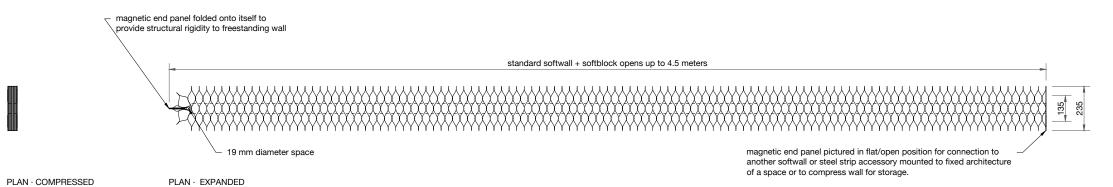
molo design, ltd. 1470 Venables Street Vancouver, BC Canada V5L 2G7


+ 1 604 685 0340 Designed by Stephanie Forsythe and Todd MacAllen, molodesign.com manufactured by molo and protected by one or more patents and/or design registrations held by molo, viewable at molodesign.com/ip softwall · 1830 mm tall x 235 mm wide · SPECIFICATIONS all dimensions in mm unless otherwise noted

ELEVATION · CLOSED END PANEL

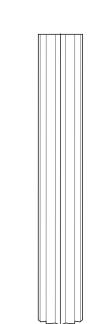
softwall · 1525 mm tall x 235 mm wide x 4.5 meters long*							
COLOUR · MATERIAL	PRODUCT WEIGHT	SHIPPING WEIGHT	SKU				
brown · paper black · paper blue · paper white · textile aluminum · textile black · textile custom Colour · textile (18-24 week lead time)	10.5 kg 11.3 kg 11.3 kg 6.5 kg 7.1 kg 7.1 kg 7.1 kg	15.2 kg 16.0 kg 16.0 kg 11.2 kg 11.8 kg 11.8 kg	M·SW·P·FSC·BR·05·09 M·SW·P·BK·05·09 M·SW·P·FSC·BU·05·09 M·SW·T·WH·05·09 M·SW·T-BK·05·09 M·SW·T-CC·05·09				

^{*} small amount of length lost when softwall + softblock are placed in curved configurations





235 0



softwall · 1525 mm tall x 235 mm wide · SPECIFICATIONS

all dimensions in mm unless otherwise noted

ELEVATION · COMPRESSED ELEVATION · EXPANDED ELEVATION · OPEN END PANEL ELEVATION · CLOSED END PANEL

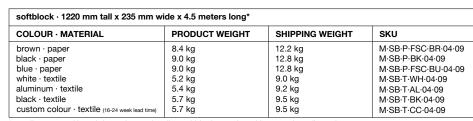
This drawing and the content represented is the exclusive property of molo design ltd. and cannot be used without their prior written consent. For site installations verify all dimensions and notify molo of any on-site discrepancies prior to construction. Drawing scale may be affected by printing, scanning, or copying. Do not scale drawings.

molol

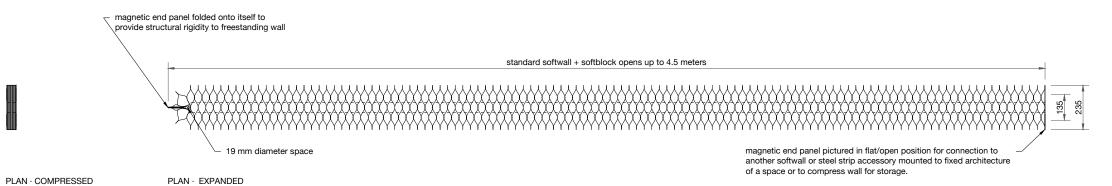
molo design, ltd. 1470 Venables Street Vancouver, BC Canada V5L 2G7

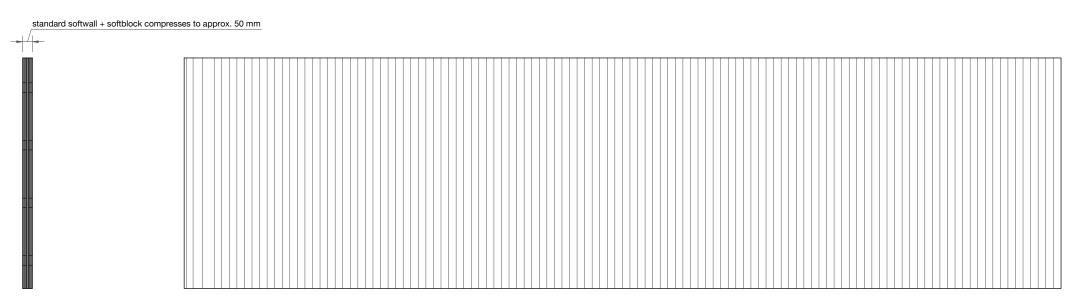
+ 1 604 685 0340 Designed by Stephanie Forsythe and Todd MacAllen, molodesign.com manufactured by molo and protected by one or more patents and/or design registrations held by molo, viewable at molodesign.com/ip

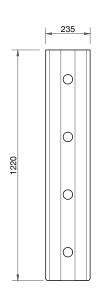
SCALE · 1:20

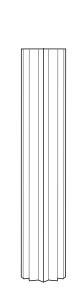


^{*} small amount of length lost when softwall + softblock are placed in curved configurations









ELEVATION · COMPRESSED ELEVATION · EXPANDED ELEVATION · OPEN END PANEL ELEVATION · CLOSED END PANEL

This drawing and the content represented is the exclusive property of molo design Itd. and cannot be used without their prior written consent. For site installations verify all dimensions and notify molo of any on-site discrepancies prior to construction. Drawing scale may be affected by printing, scanning, or copying. Do not scale drawings.

molol

molo design, ltd. 1470 Venables Street Vancouver, BC Canada V5L 2G7

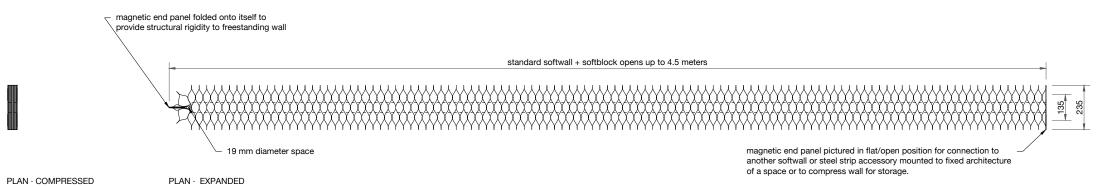
+ 1 604 685 0340 Designed by Stephanie Forsythe and Todd MacAllen,


molodesign.com | manufactured by molo and protected by one or more patents and/or design registrations held by molo, viewable at molodesign.com/ip

softblock · 1220 mm tall x 235 mm wide · SPECIFICATIONS all dimensions in mm unless otherwise noted

softblock · 915 mm tall x 235 mm wide x 4.5 meters long*				
COLOUR · MATERIAL	PRODUCT WEIGHT	SHIPPING WEIGHT	SKU	
brown · paper	6.3 kg	9.3 kg	M·SB·P·FSC·BR·03·09	
black · paper	6.8 kg	9.8 kg	M·SB·P·BK·03·09	
blue · paper	6.8 kg	9.8 kg	M·SB·P·FSC·BU·03·09	
white · textile	3.9 kg	6.9 kg	M·SB·T·WH·03·09	
aluminum · textile	4.3 kg	7.3 kg	M·SB·T·AL·03·09	
black · textile	4.3 kg	7.3 kg	M·SB·T·BK·03·09	
custom colour · textile (16-24 week lead time)	4.3 kg	7.3 kg	M·SB·T·CC·03·09	

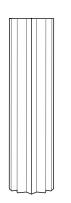
^{*} small amount of length lost when softwall + softblock are placed in curved configurations





235

DATE: 241205



ELEVATION · OPEN END PANEL

ELEVATION · CLOSED END PANEL

This drawing and the content represented is the exclusive property of molo design ltd. and cannot be used without their prior written consent. For site installations verify all dimensions and notify molo of any on-site discrepancies prior to construction. Drawing scale may be affected by printing, scanning, or copying. Do not scale drawings.

molol

molo design, ltd. 1470 Venables Street

Vancouver, BC Canada V5L 2G7

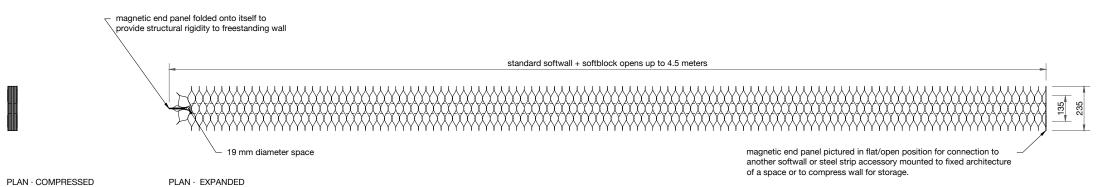
+ 1 604 685 0340 Designed by Stephanie Forsythe and Todd MacAllen,

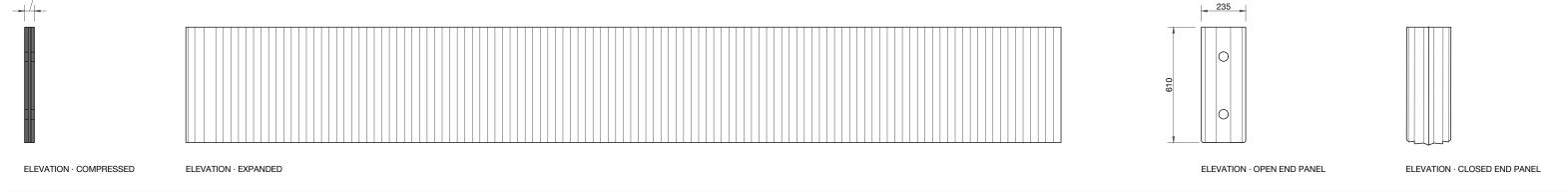
molodesign.com manufactured by molo and protected by one or more patents and/or design registrations held by molo, viewable at molodesign.com/ip

softblock · 915 mm tall x 235 mm wide · SPECIFICATIONS all dimensions in mm unless otherwise noted SCALE · 1:20

COLOUR · MATERIAL	PRODUCT WEIGHT	SHIPPING WEIGHT	SKU	
brown · paper	4.2 kg	6.2 kg	M·SB·P·FSC·BR·02·09	
black · paper	4.5 kg	6.5 kg	M·SB·P·BK·02·09	
blue · paper	4.5 kg	6.5 kg	M·SB·P·FSC·BU·02·09	
white · textile	2.6 kg	4.6 kg	M·SB·T·WH·02·09	
aluminum · textile	2.8 kg	4.8 kg	M·SB·T·AL·02·09	
black · textile	2.8 kg	4.8 kg	M·SB·T·BK·02·09	
custom colour · textile (16-24 week lead time)	2.8 kg	4.8 kg	M·SB·T·CC·02·09	

^{*} small amount of length lost when softwall + softblock are placed in curved configurations





This drawing and the content represented is the exclusive property of molo design ltd. and cannot be used without their prior written consent. For site installations verify all dimensions and notify molo of any on-site discrepancies prior to construction. Drawing scale may be affected by printing, scanning, or copying. Do not scale drawings.

molol

standard softwall + softblock compresses to approx. 50 mm

molo design, ltd. 1470 Venables Street Canada V5L 2G7

Vancouver, BC

+ 1 604 685 0340 Designed by Stephanie Forsythe and Todd MacAllen,

molodesign.com manufactured by molo and protected by one or more patents and/or design registrations held by molo, viewable at molodesign.com/ip

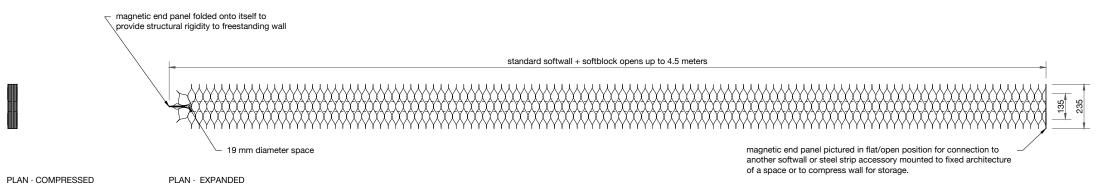
softblock · 610 mm tall x 235 mm wide · SPECIFICATIONS all dimensions in mm unless otherwise noted

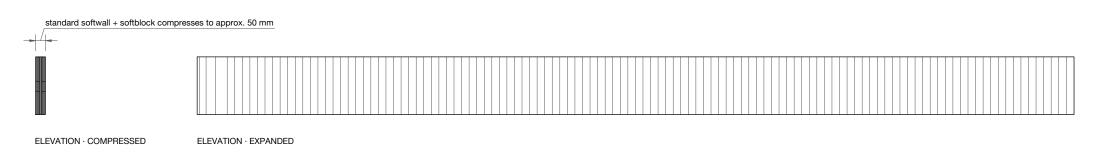
SCALE · 1:20

16

softblock · 305 mm tall x 235 mm wide x 4.5 meters long*					
COLOUR · MATERIAL	PRODUCT WEIGHT	SHIPPING WEIGHT	SKU		
brown · paper black · paper blue · paper white · textile aluminum · textile black · textile custom colour · textile (16-24 week lead time)	2.1 kg 2.3 kg 2.3 kg 1.3 kg 1.4 kg 1.4 kg	3.2 kg 3.4 kg 3.4 kg 2.4 kg 2.5 kg 2.5 kg 2.5 kg	M·SB·P·FSC·BR·01·09 M·SB·P·BK·01·09 M·SB·P·FSC·BU·01·09 M·SB·T·WH·01·09 M·SB·T·AL·01·09 M·SB·T·BK·01·09 M·SB·T-CC·01·09		

^{*} small amount of length lost when softwall + softblock are placed in curved configurations





ELEVATION · OPEN END PANEL

ELEVATION · CLOSED END PANEL

This drawing and the content represented is the exclusive property of molo design ltd. and cannot be used without their prior written consent. For site installations verify all dimensions and notify molo of any on-site discrepancies prior to construction. Drawing scale may be affected by printing, scanning, or copying. Do not scale drawings.


molol

molo design, ltd. 1470 Venables Street Vancouver, BC

Canada V5L 2G7

+ 1 604 685 0340 Designed by Stephanie Forsythe and Todd MacAllen, molodesign.com | manufactured by molo and protected by one or more patents and/or design registrations held by molo, viewable at molodesign.com/ip softblock · 305 mm tall x 235 mm wide · SPECIFICATIONS all dimensions in mm unless otherwise noted

softwall + softblock · 235 mm wide · CUSTOM HEIGHT GUIDELINES				
STANDARD HEIGHT · RADIUS CUT BASE				
305 mm tall				
610 mm tall				
915 mm tall				
1220 mm tall				
1525 mm tall				
1830 mm tall				
2440 mm tall				
STANDARD HEIGHT · SQUARE CUT BASE				
305 mm tall				
610 mm tall				
915 mm tall				
1220 mm tall				



This drawing and the content represented is the exclusive property of molo design Itd. and cannot be used without their prior written consent. For site installations verify all dimensions and notify molo of any on-site discrepancies prior to construction. Drawing scale may be affected by printing, scanning, or copying. Do not scale drawings.

molol

molo design, ltd. 1470 Venables Street Vancouver, BC Canada V5L 2G7

+ 1 604 685 0340 Designed by Stephanie Forsythe and Todd MacAllen,

molodesign.com manufactured by molo and protected by one or more patents and/or design registrations held by molo, viewable at molodesign.com/ip

softwall + softblock · 235 mm wide · CUSTOM HEIGHT SPECIFICATIONS all dimensions in mm unless otherwise noted

DATE: 241205

SCALE · 1:20

18